

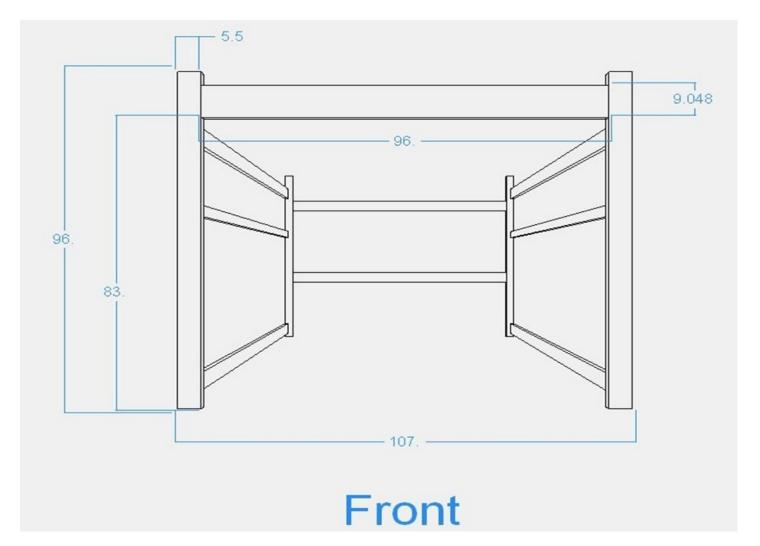
THE MOST VERSATILE GARAGE SCREEN ON THE PLANET

Instructions for Building a <u>Wood Display Booth</u>

Material List:

Spruce Lumber: (6) 2x6x8', (2) 2x6x10', (4) 2x4x8', (1) 2x10x8' Hardware: (8) 6" Deckmate lags, (4) 12" Deckmate lags, (24) 4" screws Garage Door Seal: (2) 7' sticks, (1) 8' stick







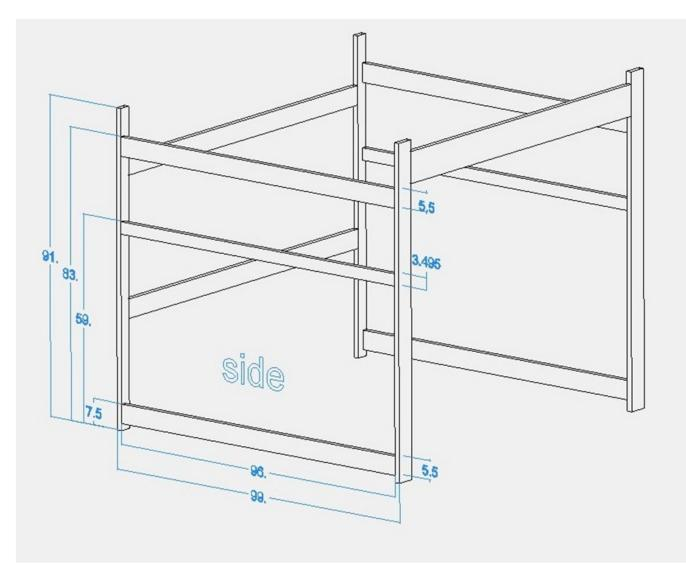
Fasten the front beam with 12" Deckmate lags

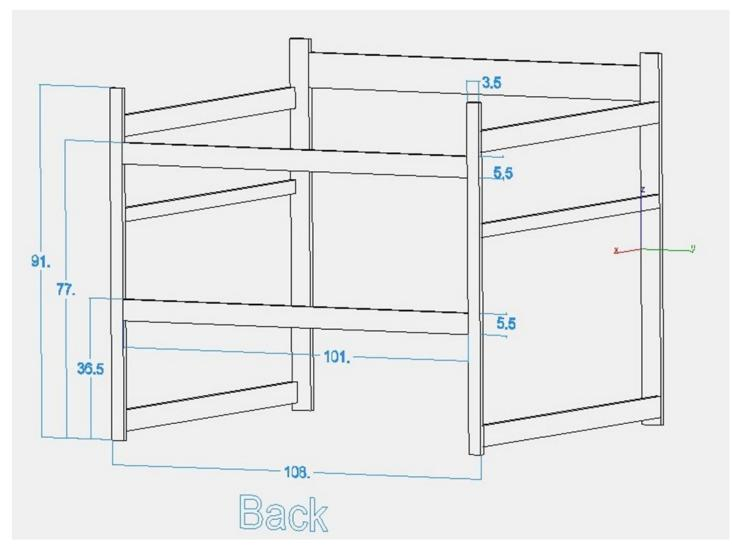




Fasten with 4" screws









Fasten with 6" Deckmate lags











If you have any questions when constructing your booth, please call Brian Hughes at 678-926-9700.

