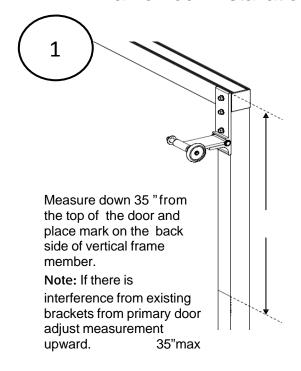
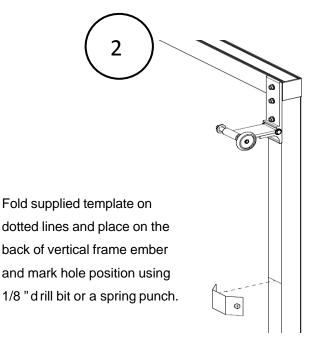
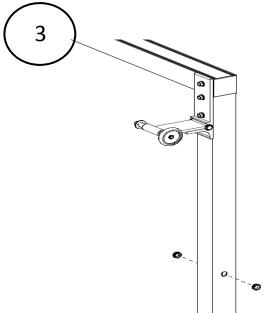
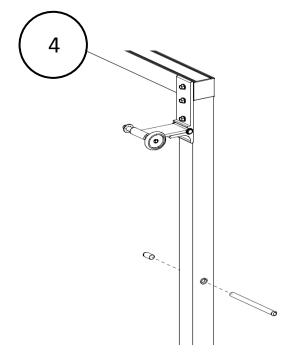
## Lifestyle Screens

Frame Lock Installation









Drill marked location using 1/2 " drill bit and insert plastic bushings with larger flanged side of bushing facing outward.

Insert the non-flanged end of locking pin from the outer perimeter of the frame and install rubber end cap to secure pin.

Repeat these steps for the opposite side.